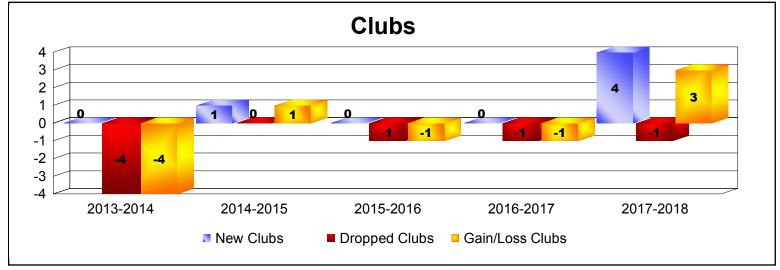
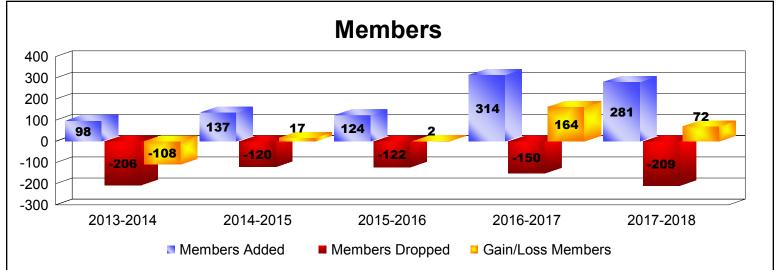
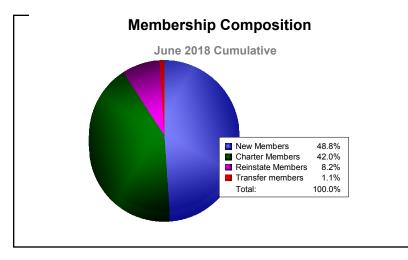
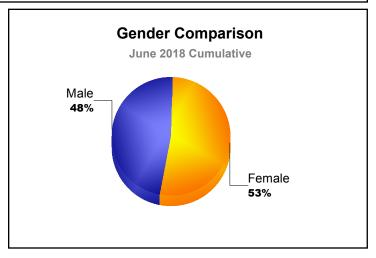
District F 1 As of June 2018 Cumulative

Year	New Clubs	Dropped Clubs	Gain/ Loss Clubs	New Members	Charter Members	Reinstate Members	Transfer Members	Total Member Added	Total Members Dropped	Gain/ Loss Members
2013-2014	0	-4	-4	88	5	3	2	98	-206	-108
2014-2015	1	0	1	65	43	25	4	137	-120	17
2015-2016	0	-1	-1	101	7	8	8	124	-122	2
2016-2017	0	-1	-1	303	1	5	5	314	-150	164
2017-2018	4	-1	3	137	118	23	3	281	-209	72
Average	1	-1	0	139	35	13	4	191	-161	29









MBR0065 Page 1 of 1 8/27/2018 9:27:43AM